



- O4 The role of colour in healthcare environments by Marion Lamarque, colour expert and founder of 'Color the Life'
- 10 Design trends in healthcare

### 12 **COMMON AREAS**

- 14 Reception
- 18 Corridors
- 22 Waiting rooms

### 26 PATIENT CARE

28 Outpatient care

Consulting and examination rooms

Treatment rooms

- 32 Operating theatres, Interventional operating rooms
- 36 Inpatient care:

Patient rooms

Pediatrics - Comment by Frederique F. Thomas, interior designer, visual artist and colourist

Wetrooms

### 46 **STAFF SPACES**

- 48 Respite rooms
- 52 Nursing stations
- 56 Product considerations
- 58 Examples and references

## **DESIGNING HEALTHCARE**SPACES WITH EMPATHY

The Covid-19 pandemic has led us to reassess care pathways into and out of hospital for ensuring both patient safety and continuity of care.

It has also provided an opportunity to put the Patient experience at the heart of our healthcare strategies.

Patients no longer come to the healthcare system as mere supplicants. Now well informed, patients expect to be involved in the decision-making about their pathology and their patient journey. They also expect to be in control when it comes to their stay in hospital.

Finally, with the patient experience and personnel engagement being linked, it is also time to make the hospital a great place to work..

Although primarily aimed at helping and inspiring you in your colour choices, this guide is based on the findings of our research study 'The Hospital of the Future: Challenges and Issues'. It addresses some of the questions raised in the study, such as:

How to promote mobility within the hospital?

How to reduce the distance nurses have to walk?

How to better engage the patient and their family?

The whole community has a role to play, whether it be architects, construction managers or manufacturers, in providing practical answers to these questions.

We hope this guide will highlight some helpful ideas.

Tarkett Human Conscious Design™

### THE ROLE OF COLOUR IN HEALTHCARE ENVIRONMENTS

The coloured appearance of an environment is a stimulus, and a message that carries meaning, arouses sensations and provokes emotions. Colour influences our behaviour and our decisions. In the hospital environment, colour enables the recognition of key features, allowing people intuitively to interpret spaces and move between them. And because it shapes what we see, colour is important in signage.

#### by Marion Lamarque

Colour expert Founder and President of COLOR THE LIFE.







Marion Lamarque is a designer with expertise in 360° colour strategy (identity, trends, design, production, merchandising and communications). She founded COLOR THE LIFE, the network of colour experts that reveals and uses the potential of colour in all areas to sustainably develop the human, economic and environmental performance of organisations.





#### **COLOR THE LIFE**

In 2021, COLOR THE LIFE organised a cycle of webinars on the theme "Colour & Health".

www.colorthelife.org

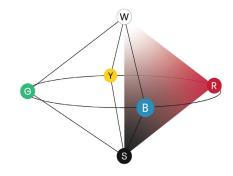




### DEFINING A COLOUR USING THE NATURAL COLOUR SYSTEM ('NCS')

A pragmatic, tridimensional approach

NCS is a universal colour language based on science. It identifies a colour in 2 steps using 6 basic shades that the human eye perceives as pure: white (W), black (S), yellow(Y), red (R), blue (B) and green (G).



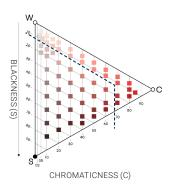
#### 1. HUE

The hue is the relationship to 1 or 2 of the 4 chromatic elementary colours in the colour circle.



#### 2. NUANCE

Nuance is defined by the quantity of black (S), white (W) and chromaticness (C) or purity of hue.



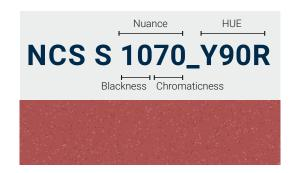
#### THE COMPLETE NCS COLOUR NOTATION

**Example: Platinium 100 Candy Coral NCS S1070-Y90R** 

**HUE:** Y90R = mix of 10% of yellow, 90% of red

**NUANCE:** S1070 = 10% black

70% chromaticness





## THE ROLE OF COLOUR IN HEALTHCARE ENVIRONMENTS

#### HOW TO HARNESS THE EMOTIONAL EFFECT OF COLOUR

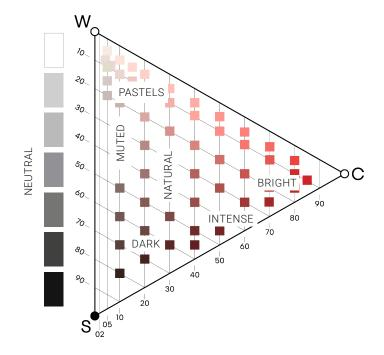
The coloured harmony of a space enables patients, staff and visitors to be immersed in an atmosphere conducive to their well-being, whether they seek calm, attention and privacy, or stimulation and conviviality.

The choice and positioning of colours on walls, woodwork, floors, ceilings and furniture can focus the user's gaze on a specific point or conversely open up the space and divert attention.

PASTEL Pastel colours enlarge and open up the space.			
BRIGHT Vivid colours create a cheerful, uplifting atmoshere and are indicative.			I
INTENSE Intense colours dramatise the space and promote intimacy.			
DARK Dark colours highlight architectural elements.			
NATURAL Natural colours create authentic and cosy atmospheres.			
MUTED  Muted colours are discreet and provide reassurance.			
<b>NEUTRAL</b> Blacks and whites create striking settings. Greys bring depth and texture.			

### **DEFINING THE COLOUR FAMILIES**

A colour family is a set of colours with the same Nuance (Tone).






Children's Memorial Health Institute, Warsaw, Poland


## THE ROLE OF COLOUR IN HEALTHCARE ENVIRONMENTS

#### **HOW TO INFLUENCE SPATIAL PERCEPTION**

#### Cold colours


#### Warm colours






### DISTANCE AND DEPTH PERCEPTION

A warm colour (yellow, orange, red, pink) seems closer than a cold one (purple, blue, turquoise, green). It can be used to make corridors seem shorter or longer, for example.





### SPACE SIZE PERCEPTION

Light, cool colours evoke air and water, two elements that people associate with light and peace. In architecture, they enlarge and open up areas. Dark, warm colours envelop us and reduce the feeling of space, creating a sense of intimacy.



Children's Memorial Health Institute, Warsaw, Poland

### **HOW TO ENHANCE VISUAL PERCEPTION**

With the elderly becoming increasingly numerous in hospitals, it is vital to consider the experience of people with visual impairment when designing a healthcare facility. Colour contrast is central to providing visual clues for doors, handles, handrails and signage, enabling people with diminished sight to better make sense of their surroundings.

### **HUE CONSTRAST**



#### **CHROMATIC CONTRAST**



### LIGHT/DARKCONTRAST

LRV difference>30



As the Light Reflection Value of a colour is linked to its blackness, this measure can help create the right level of contrast. An LRV difference of 30 points is required to generate sufficient contrast.


## **DESIGN TRENDS**IN HEALTHCARE

### BIOPHILIC DESIGN

### CONNECTING HUMANS

The positive impact of interaction with nature in healthcare facilities has been widely demonstrated.

Since the first research conducted by Dr Roger Ulrich 30 years ago, a growing number of studies suggests that visual exposure to nature not only reduces patients' stress, but also pain



#### **FEATURES**

- √ Large openings to nature
- Access to natural light
- √ Visual representations related to nature
- ✓ Presence of plants
- ✓ Materials with natural effects (wood, fibres, minerals,...)

### COLOUR FAMILIES

- Natural
- Neutral
- Muted

### HOMELY DESIGN

#### HUMANISING HOSPITALS

Warm and welcoming spaces reflect a human-centred approach that respects the privacy and dignity of each individual.

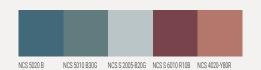
Soothing and intimate spaces will be created using familiar materials and patterns, 'just like home'. This will be particularly powerful for the elderly.



#### **FEATURES**

- √ Familiar, non-institutional feel
- √ Spaces on a human scale
- √ Spaces with a focus on privacy






## **GRAPHIC**DESIGN

#### CREATING INTUITIVE SPACES

Colour and surfaces are used to communicate, orientate, guide and distract patients and their relatives.

Spaces become intuitive, playful and easy to live in. This type of atmosphere is particularly suitable for paediatric wards.





### COLOUR FAMILIES

- Pastel
- Natural
- Muted
- Intense

### FEATURES

- Effective Wayfinding
- ✓ Diverse range of spaces
- Educational spaces
- ✓ Positive distraction

### COLOUR FAMILIES

- Bright
- Neutral
- Intense





### **COMMON AREAS**

RECEPTION

CORRIDORS

WALTING BOOMS

66	Optimising mobility within the hospital, managing waiting lines at some treatment facilities, (), these are essential challenges for the hospital of the future.  Pr Philippe Gabriel Steg, Cardiology Department Head





## CREATING A DISTINCTIVE, WELCOMING SPACE

### **BIOPHILIC** DESIGN



D			
Range	References	NCS code	LRV
iQ Natural Warm White	21103403	S1005-Y30R	70
iQ Natural Dusty Green	21103159	S5010-G30Y	23
ProtectWALL Jungle Tonic	264991068	Background: S1020-B30G	43
ProtectWALL Uni Bright Ice Blue	264991048	S2020-B40G	46
	iQ Natural Warm White iQ Natural Dusty Green ProtectWALL Jungle Tonic	iQ Natural Warm White 21103403 iQ Natural Dusty Green 21103159 ProtectWALL Jungle Tonic 264991068	iQ Natural Warm White 21103403 S1005-Y30R iQ Natural Dusty Green 21103159 S5010-G30Y  ProtectWALL Jungle Tonic 264991068 Background: S1020-B30G


- ✓ Colour-coded walls, floors and furniture
- ✓ Visual prompts for social distancing
- ✓ Local lighting unit

### **GRAPHIC** DESIGN



	Range	References.	NCS code	LRV
Flooring	Acczent Platinium 100 Plazza Yellow	25178026	Background: S1502-G50Y	59
	Acczent Platinium 100 Melt Yellow	25177003	S1050-Y10R	50
Walls	ProtectWALL Uni Bright Yellow	264991037	S1060-Y10R	46
	ProtectWALL Uni Warm Grey	264991043	S5000-N	20





### **FACILITATING MOBILITY**

### **HOMELY DESIGN**





Signage and furniture S 2010-Y80R



#### **SPECIFICATION**

	Range	References	NCS code	LRV
Flooring	Acczent Excellence 80 Serene Oak Red Brown	25204510	S6020-Y60R	14
Walls	ProtectWALL Tisse Grey Beige	264991057	S2005-Y20R	53

#### **ALTERNATIVE**

Flooring	Safetred Universal Jupiter	3820170
Walls	ProtectWALL Tissé White Blue	264991056





Wall paint S 1005-Y80R




Signage and furniture S 2005 Y20R

- ✓ Colour-coding and visual prompts
- Colour-contrasted signage (pictograms and symbols)
- ✓ High contrast (LRV difference >30) between walls and floors, walls and handrails or signage
- ✓ Low contrast (LRV difference<10) between two adjacent rooms
  </p>

### **GRAPHIC** DESIGN



	Range	References	NCS code	LRV	
Flooring	Acczent Excellence 80 Concrete Dark Grey	25128501	S6502-Y	13	
Walls	ProtectWALL Uni Bright Yellow	264991037	S1060-Y10R	46	
Flooring signage	Acczent Excellence 80 Uni Bright Yellow	25131930	S2050-Y10R	44	





# PROVIDING PATIENTS AND THEIR FAMILIES WITH A REASSURING, DISTRACTING ENVIRONMENT

### **HOMELY DESIGN**





	Range	References	NCS code	LRV
	iQ Surface 080 Rouge Multi	21089080	S3020-Y80R	37
Flooring	iQ Surface 163 Rouge Accent	21089163	S6020-Y90R	13
	iQ Surface 095 Solid Powder	21089095	S3010-Y50R	41
Walls	ProtectWALL Brushed Metal Copper	264991052	S4010-Y50R	21
Walls	ProtectWALL Uni White Grey	264991132	S10002-Y50R	66

- ✓ Intimate configuration for privacy offering choice and flexibility to sit alone or with loved ones
- Positive distractions: wifi, charging sockets, visual arts, children's area
- ✓ Patient education: posters, videos, tablets with access to interactive healthcare information

### **GRAPHIC DESIGN**



	Range	References	NCS code	LRV
	Acczent Excellence 80 Fusion Lines Bright Violet	25130177	S4040-R30B	14
Flooring	Acczent Excellence 80 Uni Bright Pink	25131927	S3050-R20B	17
	Acczent Excellence 80 Uni Bright Anis	25131931	S2050-G90Y	46
Snake Floorcraft	Acczent Excellence 80 Uni Bright Red	25131928	S2070-Y90R	15
	Acczent Excellence 80 Uni Intense Water	25131936	S3020-B90G	34
	Acczent Excellence 80 Uni Bright Turquoise	25131926	S3040-B40G	27
	Acczent Excellence 80 Uni Bright Orange	25131929	S2060-Y70R	23
Walls	ProtectWALL Bright Anis	264991039	S2040-G90Y	38

### **PATIENT CARE**

#### **OUTPATIENT CARE:**

- .Consulting and examination rooms
- Treatment rooms

#### OPERATING ROOMS

#### IN PATIENT CARE

- Patient rooms
- Rathrooms

Care. To know what the steps will be, how they are connected, when and how it will end, or whether they will need post-hospitalisation check-ups, these are the key factors in a successful patient journey.

Lucile Hervouët. Health Sociologist





## CREATING SPACES ENCOURAGING PATIENT ENGAGEMENT

### **HOMELY** examination room



	Range	References	NCS code	LRV
	iQ Surface Sober Airy	21089087	S2005-Y70R	54
Flooring	iQ Surface Solid Powder	21089095	S3010-Y50R	41
	iQ Surface Solid Dark Ash	21089094	S3500-N	39
Walls	Surface Wall Solid Upper Ash	21090812	S2002-R	55

- ✓ Intimate configuration for privacy
- ✓ Cleanliness and tidiness: clutter-free space
- Comfortable, modular furniture encouraging interaction

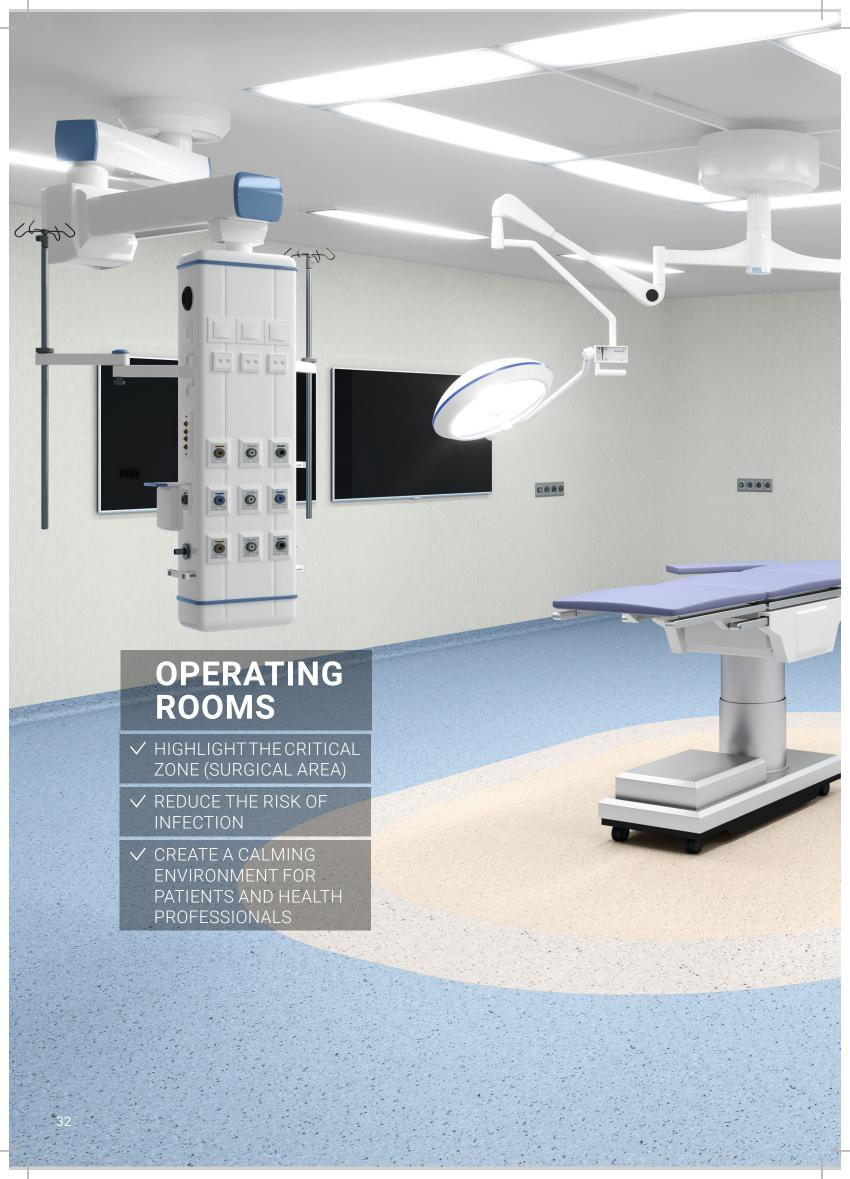
#### TREATMENT ROOM:

- → Positive distractions: views of nature outside, visual arts, wifi, charging sockets etc.
- Control over environmental conditions such as lighting and temperature

### **HOMELY** treatment room



	Range	References	NCS code	LRV
Flooring	Acczent Excellence 80 Esquisse Light Grey	25128013	S4502-Y	30
	Acczent Excellence 80 Esquisse Light Chocolate	25128017	S6005-Y50R	20
	Acczent Excellence 80 Esquisse Grey Beige	25128012	S2502-Y	47
	Acczent Excellence 80 Oak Tree Beige	25129200	S3010-Y20R	39
Walls	ProtectWALL Brushed Metal Silver	264991054	S3502-R	34
	ProtectWALL Brushed Metal Copper	264991052	S4010-Y50R	21
	ProtectWALL Uni Light Beige	264991122	S1005-Y10R	64





## **OPERATING** ROOMS

### Focus on interventional **OPERATING ROOMS**





iQ Toro SC, iQ Optima and Acczent
Excellence 80 have been validated for use in
hybrid operating rooms equipped by
GE Healthcare with their new interventional
image guided system Allia™ IGS 7 and Allia™
IGS 7 OR. The system benefits from a laser
guided robotic gantry enabling full mobilility
on predefined trajectories.

Tarkett recommended flooring for operating theatre do offer all the requirements for the Allia™ IGS 7 and Allia™ IGS 7 OR equipments to work perfectly:

- An excellent resistance to heavy rolling load without any deformation, delamination nor tears
- A perfectly smooth surface allowing high precision in the system's position
- → The right rolling friction enabling an unobstructed movement of the system





# PROVIDING PATIENTS WITH A SPACE CONDUCIVE TO HEALING

# **BIOPHILIC** Design



### **SPECIFICATION**

	Range	References	NCS code	LRV	
Flooring	iQ Granit Soft White Sand	21142527	S1002-Y50R	74	
Walls	ProtectWALL Jungle Green Celadon	264991070	Background: S1010-G	65	

### **ALTERNATIVE**

Flooring	Acczent Excellence Long Modern Oak Natural	25129010
Walls	ProtectWALL Jungle Beige	264991073



Check technical requirements recap p. 56-57

- A family-oriented spacePlenty of natural light
- ✓ Decorative wall solutions


# **HOMELY** Design



Furniture S 4010 Y10R

	Range	References	NCS code	LRV
Flooring under the bed	Tapiflex Excellence 80 Uni Intense Plum	25136937	S6020-R10B	8
Flooring	Tapiflex Excellence 80 Scandinavian Oak Medium Beige	25134403	S3005-Y20R	40
Walle	ProtectWALL Brushed Metal Gold	264991053	S4010-Y10R	26
Walls	ProtectWALL Tisse Grey Beige	264991057	S2005-Y20R	53

# **GRAPHIC** Design



Range References NCS code LRV  Tapiflex Excellence 80 Uni Bright Ice Blue 25136932 S2020-B50G 40  Flooring	
	LRV
	40
Tapiflex Excellence 80 Bubbles Cold Mix 25135143 S2500-N 39	39
Walls ProtectWALL Uni Bright Ice Blue 264991048 S2020-B40G 46	46

## **FOCUS ON PEDIATRICS**

Frédérique F. Thomas created the decor of the outpatient facility at the Necker Children's Hospital in Paris. Below, the interior designer, visual artist and colourist shares her thoughts.

### USING COLOUR TO CREATE SUPPORTIVE SPACES FOR CHILDREN, FAMILIES AND HEALTHCARE PROFESSIONALS

Studies show that saturated and bright colours appeal to children and adolescents. They also help to reassure relatives accompanying the children, creating positive, attractive spaces that relieve some of the anxiety associated with hospitals. The idea behind this design was to make the floor seem like a game that involves surfing from one colour to another. Large diagonal blocks of colour connect children's rooms with corridors and other areas. As the doors are often left open, young patients feel less isolated during treatment and closer to their families and the healthcare team.

Colour stimulates our sense, just like music or perfume. I chose three shades: magenta, petrol and saffron yellow (Bright Violet, Intense Petrol and Intense Olive) to create a colourful harmony, generating a genuine yet pleasing contrast. I created three ambiances to give the children a choice. It is important that they take ownership of their space when they come in for treatment. That is the least we can give them.

# What are your thoughts on how design and colour impact the well-being and healing of patients?

Offering patients a welcoming, reassuring environment where colour and design work in customised harmony seems to me an integral part of a seamless treatment experience. For the Necker Children's Hospital, it was important to bring joy and life to a place where children feel vulnerable, especially when facing difficult outcomes. So I made sure that the bright, contrasting colours really catch the eye. The decor also gives parents confidence, knowing the space was designed specifically for children.

# What inspires you when designing interiors for healthcare facilities?

As well as the building's architecture and the technical challenges often encountered, I draw inspiration from






the colours, graphics, materials, textures and finishes available. They play such an important role in the design of my projects.

# How important is it to understand the expectations of the people who use the ward?

The experience of the healthcare teams is invaluable. You have to listen to the different views and gather as much information as possible. Then suggesting design options to them is interesting, especially when the ideas are new to them and shake things up.

And I have received good feedback— the ward works well and the teams are very happy.





Aqua Multisafe Terrazzo Safe Terracotta - 26544009 Aquarelle Wall Hfs Uni Terracotta - 3942093 Aquarelle Wall Hfs Rustic Velvet Nude - 3942087

# **DESIGNING FOR SAFETY**

# AND DIGNITY

# **BIOPHILIC** Design



	Range	References	NCS code	LRV
Flooring	Multisafe Aqua Terrazzo Green	25910011	S2502-Y	39
Walls	Aquarelle Wall Hfs Grey	3942033	S1000-N	69
	Aquarelle Wall Hfs Uni Dark Aqua	3942082	S5010-B30G	19
	Aquarelle Wall Hfs Uni Super White	3942037	S0300-N	80

- Anti-slip, easy-to-clean floorsHigh contrast between floor and walls
- ✓ Warm patterns

# **HOMELY** Design

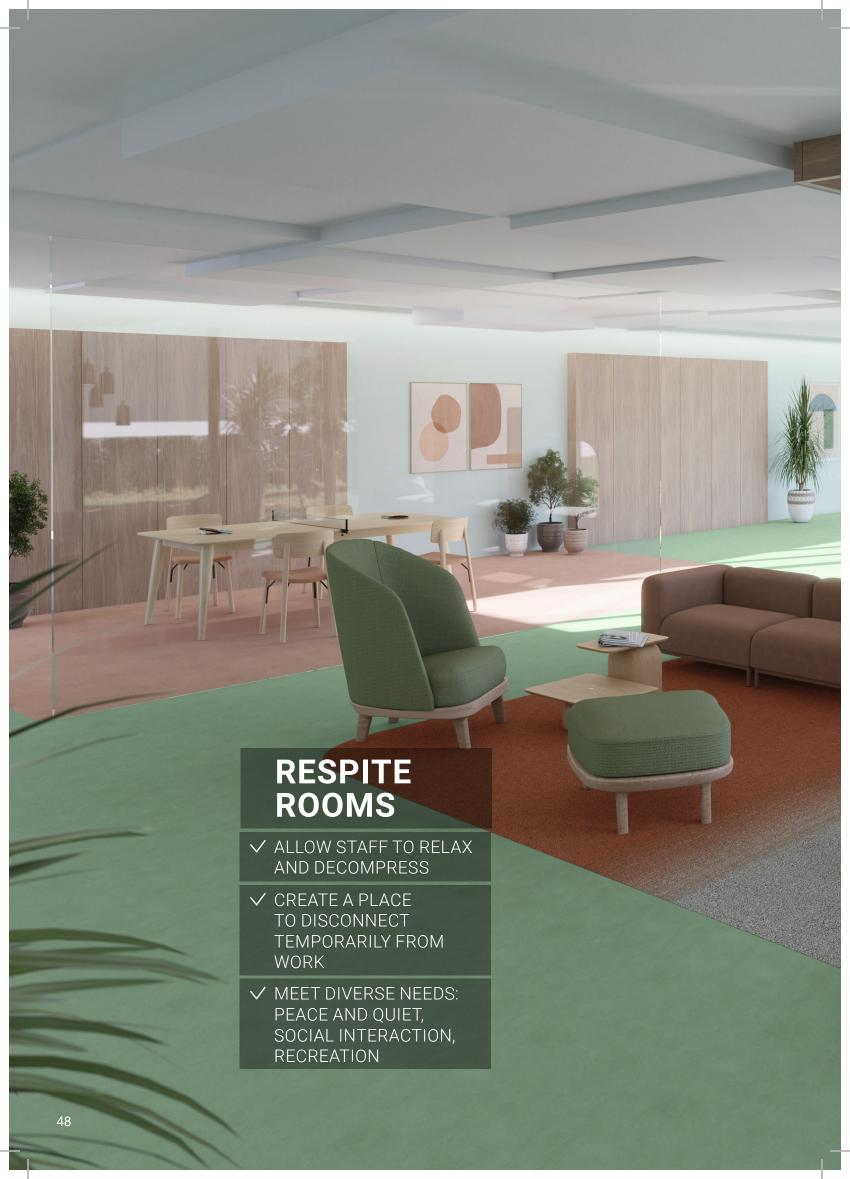


	Range	References	NCS code	LRV
Flooring	Granit Multisafe Grey	3476741	S3000-N	45
Walls	Aquarelle Wall Hfs Grey	3942033	S1000-N	69
	Aquarelle Wall Hfs Marble Carrare	3942079	S0500-N	78
	Aquarelle Wall Hfs Brushed Metal Gold	3942078	S4010-Y10R	26

# **STAFF SPACES**

66	Workplace quality of life for Medical staff
	is indissociable from successful patient
	experience, when the patients are satisfied,
	so are those caring for them.

Pr Philippe Gabriel Steg, Cardiology Department Head





# **DESIGNING DEDICATED**STAFF RESPITE AREAS

# **HOMELY** Design



	Range	References	NCS code	LRV
Flooring	ID Inspiration 70 Brushed Elm Beige	24504056	S2005-Y40R	47
Flooring - Carpet	Arable AA86 5031	711342004	-	15
	Arable AA86 2915	711342002	-	24

- ✓ Multi-use spaces for social interaction and rest
- √ Sound-absorbent materials
- ✓ Non-institutional design

# **GRAPHIC** Design



	Range	References	NCS code	LRV
Flooring	Acczent Platinium 100 Plazza yellow	25178026	Background: S1502-G50Y	59
	Acczent Platinium 100 Sugar Yellow	25178053	Background: S0502-Y	88
	Acczent Platinium 100 Melt Yellow	25177003	S1050-Y10R	50





# **DESIGNING FOR STAFF EFFICIENCY**

# AND WELL-BEING

# **BIOPHILIC** Design



	Range	References	NCS code	LRV
Flooring	iQ Natural Dusty Green	21103159	S5010-G30Y	23
	iQ Natural Flakes Warm Grey	21103241	S3502-Y	39
Walls	ProtectWALL Concrete Chalk	264991059	S2005-Y50R	47

- ✓ Centrally located nursing station
- Open layoutEnclosed meeting room for privacy

# **HOMELY** Design



	Range	References	NCS code	LRV
Flooring	Acczent Excellence 80 Scandinavian Oak Light Beige	25129402	S3005-Y20R	44
	Acczent Excellence 80 Carpet Intense Jean	25128107	S6005-R80B	19
Walls	ProtectWALL Tisse White Blue	264991056	S2010-R90B	49

# **OUR RANGE**

				DESTINATION			TECHNICAL CHARACTERISTICS										
			Receptions	Corridors	Waiting areas	Operating theatres & Cleanrooms"	Patient rooms	Bathrooms	Nurse stations	Respite areas	Commercial Class ISO 10874	Total thickness ISO 24346	Wear layer thickness ISO 24340	Residual indentation ISO 24343-1 (Best mea- sured value)	WALL PROTECTION Resistance to impacts EN 259-2	Reaction to fire EN13501-1	re: DI.
	iQ ranges iQ Eminent iQ Granit iQ Megalit iQ Natural iQ Optima iQ Surface	Homogeneous compact vinyl	•	•	•	•	•		•	•	34	2.00 mm	2.00 mm	0.02 mm		B <sub>ff</sub> -s1	
	iQ Toro SC	Conductive homogeneous vinyl				•					34	2.00 mm	2.00 mm	0.02 mm		B <sub>ff</sub> -s1	
	Acczent Platinium 100	Heterogeneous Compact Vinyl	•	•	•		•		•	•	34	2.45 mm	1.02 mm	0.03 mm		B <sub>fl</sub> -s1	
10	Acczent Excellence 80	Heterogeneous Compact Vinyl	•	•	•		•		•	•	34	2.00 mm	0.80 mm	0.01 mm		B <sub>ff</sub> -s1	F
FLOOR COVERINGS	Tapiflex Excellence 80	Heterogeneous Acoustic Vinyl	•	•	•		•		•	•	34	3.25 mm	0.80 mm	0.08 mm		B <sub>ff</sub> -s1	F
OR COV	iD Inspiration 70	Glue-down LVT								•	34	2.50 mm	0.70 mm	0.05 mm		B <sub>ff</sub> -s1	F
FOC	Fields & Fuse Create	Carpet								•		6.50 mm				B <sub>ff</sub> -s1	
	Arable	Carpet								•		6.50 mm				B <sub>ff</sub> -s1	
	Safetred ranges	Safety floor										2.00 mm		<0.10 mm		B <sub>fl</sub> -s1	
	Granit Multisafe	Wetroom concept						•			31	2.50 mm	2.00 mm	0.02 mm		B <sub>ff</sub> -s1	
	Granit Safe.T	Wetroom concept						•			34	2.00 mm	2.00 mm	0.02 mm		B <sub>fl</sub> -s1	
	Multisafe Aqua	Wetroom concept						•			34	2.00 mm	0.55 mm	0.03 mm		B <sub>ff</sub> -s1	
S	Aquarelle Wall HFS	Wetroom concept						•				0.92 mm				B-s2,d0	
WALL COVERINGS	ProtectWALL 1.5	Wall protection	•	•	•	•	•		•	•		1.50 mm			Resistant to impact	B-s2,d0	
ILL COV	ProtectWALL CR	Wall protection				•						1.50 mm			Resistant to impact	B-s2,d0	
W	Surface Wall	Homogeneous vinyl wall covering	•	•	•	•	•		•	•		2.00 mm				B-s2,d0	

### HERE IS YOUR FLOORING REQUIREMENTS CHECK LIST:

- $\checkmark$  Smooth, non-porous surface with minimal joints to prevent dirt build-up
- ✓ Perfect coving and hot-welded, durable joints for watertight installations
- ✓ Resistance to repeated disinfectant use (quaternary ammonium, alcohol, bleach, hydrogen peroxide etc.)
- ✓ Easy-to-repair material. If damaged, fix on the spot and reseal without replacing the whole floor.



	SLIP	RESISTAN	ICF	ACOUSTIC COMFORT		INFECTION CONTROL					ENVIRONMENTAL CREDENTIALS				
	SLIP RESISTANCE			ACOUSTIC COMPORT		INFECTION CONTROL				LINVIRONIVIEW FAL GREDEN HALS					
1	Slip resistance DIN 51130	Slip resistance BS 7926-2	Slip résistance Barefoot test DIN 51097	Impact sound reduction ISO717/2	Impact sound reduction ISO 10140	Chemical resistance ISO 26987	Bacteria resistance ISO 846:C	Particle emission ISO 14644-1	Ease of decontami- nation ISO8690 - DIN 25415	Electrical resistance EN 1081	Total VOC emissions ISO 16000-6	Phtalate free		Recyclable ISO 14021	Visible on page
	R9	Low risk of slip				Excellent	Does not favour growth	ISO 3 (Natural) ISO 4	Excellent		≤ 10 µg/m³ (after 28 days)"	Yes	25,50%	Yes, Post installation and post use	38, 52 14 16, 18, 36, 54 24, 30
	R9	Low risk of slip				Excellent	Does not favour growth	ISO 3	Excellent	R1 $5 \times 10^4$ $\leq R \leq 10^6$ Ohms R2 $5 \times 10^4$ $\leq R \leq 10^6$ Ohms	≤ 10 µg/m³ (after 28 days)	Yes	25,50%	Yes, Post installation and post use	32,34
	R9			9 dB		Excellent	Does not favour growth				≤ 10 µg/m³ (after 28 days)	Yes	29%	Post installation	17, 51
	R9/R10			-		Excellent	Does not favour growth				≤ 10 µg/m³ (after 28 days)	Yes	33%	Post installation	20, 21, 22, 25, 28, 31, 39 40, 55
	R9/R10			19dB		Excellent	Does not favour growth				≤ 10 µg/m³ (after 28 days)	Yes	21%	Post installation	39, 40
	R9/R10					Excellent					≤ 10 µg/m³ (after 28 days)	Yes	35%	Post installation	48, 50
					23 dB									Yes, Post installation and post use	48
					25 dB									Yes, Post installation and post use	50
	R10	Low risk of slip									≤ 10 µg/m³ (after 28 days)	Yes	40%		17
	R10	Low risk of slip	Class C			Good	Does not favour growth				≤ 10 µg/m³ (after 28 days)	Yes	25,50%	Yes, Post installation and post use	45
	R10	Low risk of slip	Class C			Good	Does not favour growth				≤ 10 µg/m³ (after 28 days)	Yes	25,50%	Yes, Post installation and post use	45
	R10		Class C			Good	Does not favour growth				≤ 10 µg/m³ (after 28 days)	Yes	-	Post installation	42, 44, 45
						Excellent	Does not favour growth  Does not				≤ 10 µg/m³ (after 28 days) ≤ 10 µg/m³	Yes	-	Post installation	42, 44, 45
						Excellent	favour growth				(after 28 days)	Yes	11%	Post installation	all
						Excellent	Does not favour growth	ISO 1			≤ 10 µg/m³ (after 28 days)	Yes	11%	Post installation	32,34
						Excellent	Does not favour growth	ISO 4			≤ 10 µg/m³ (after 28 days)	Yes	25,50%	Yes, Post installation and post use	30



We have gathered all our expertise in a solution guide to help you make the right choices. The guide details the specific needs of hospitals and shows relevant products from our range. Find out more in our Healthcare Solution Guide: https://media.tarkett-image.com/docs/BR\_INT\_LR\_SOLUTIONGUIDE\_Healthcare.pdf

www.tarkett.com

# **SOME REFERENCES**IN HEALTHCARE

# BIOPHILIC DESIGN

### CONNECTING HUMANS AND NATUDE

Large openings on to outdoor greenery and access to natural light are recognised to reduce stress among patients and staff. And so do nature-themed visuals (natural materials or imitations, images of nature landscapes, neutral and natural colours).

Both the Bursa Hospital in Turkey and Belgium's AZ Zeno Hospital have implemented this principle to support patient and staff well-being.



Bursa Hospital, Bursa, Turkey - iQ Eminent https://professionals.tarkett.com/en\_EU/node/bursa-hospital-8592



 $\label{lem:advantage} \begin{tabular}{ll} AZ \ Zeno \ Hospital in Knokke-Heist, Belgium - Heterogeneous floor Acczent Excellence $$ https://professionals.tarkett.com/en_EU/node/az-zeno-ceci-n-est-pas-un-hopital-but-a-healing-environment-12911 $$ https://professionals.tarkett.com/environment-12911 $$ https://professionals.tarkett.com/environment-12911 $$ https://professionals.tarkett.com/environment-12911 $$ https://professionals.tarkett.com/env$ 

# **HOMELY** DESIGN

### HUMANISING HOSPITALS

Familiar and non-institutional atmospheres help create soothing, intimate spaces that protect individual privacy and dignity, contributing to a positive patient journey.

Rouen University Hospital in France kept this guidance top of mind when designing 'cocoons' for its infusion centre. The materials and colours convey a sense of peace and intimacy.



Rouen Univerity Hospital, France - Oncology and uro-digestive outpatient unit - iQ Optima and AirMaster Sphère



Rouen Univerity Hospital, France - Oncology and uro-digestive outpatient unitl - iQ Optima

# **GRAPHIC**DESIGN

### CREATING INTUITIVE SPACES

The imaginative use of graphics and colour can create effective wayfinding solutions and provide positive distraction.

Customised design with Tarkett's Floorcraft service can make the decor even more distinctive.

Below is a unique interior project with custom designs inspired by Tove Jansson's Moomin books. Tarkett supplied 33,000 square metres of floor and wall coverings along with 118 Moomin-themed Floorcraft designs.





New Children's Hospital, Helsinki, Finland - iQ Natural https://professionals.tarkett.com/en\_EU/node/new-children-s-hospital-9510





 $\begin{tabular}{ll} New Children's Hospital, Helsinki, Finland - iQ Natural \\ https://professionals.tarkett.com/en_EU/node/new-children-s-hospital-9510 \\ \end{tabular}$ 

### Human-Conscious Design™

Tarkett Human-Conscious Design™ is our pledge to stand with present and future generations.

To create flooring and sports surfaces that are good for people and for the planet. And to do it every day.

We deliver on this through the synergy of three commitments:

- 1. Deep human understanding
- 2. Conscious choices. For people and planet
- 3. With you. Every step of the way

WESTERN EUROPE: Austria: Tarkett Holding GmbH, Niederlassung Wien − Tel. +43 1 47 88 062 • Belgium: Tarkett N.V. - Tel. +32 52 26 24 11 − Tel. +32 16 35 98 80 • Denmark: Tarkett A/S − Tel. +45 43 90 60 11 • Finland: Tarkett Oy − Tel. +35 9 4257 9000 • France: Tarkett SAS − Tel. +33 1 41 20 42 49 • Germany: Tarkett Holding GmbH − Tel. +49 62 33 810 • Greece: Tarkett Monoprosopi Ltd − Tel. +30 210 6745 340 • Italy: Tarkett S.p. A. − Tel. +36 270 474 7551 • Luxembourg: Tarkett GDL SA − Tel. +35 294 211 8804 • Netherlands: Tarkett BV − Tel. +31 416 685 491 • Norway: Tarkett AS − Tel. +43 22 09 20 • Portugal: Tarkett S.p. A. − Tel. +36 1 437 81 30 03 5 • Sweden: Tarkett S.p. A. − Tel. +44 71 25 19 00 • Switzerland: Tarkett Holding GmbH − Tel. +44 10 43 233 79 24 • Turkey: Tarkett ASpen − Tel. +90 212 213 65 80 • United Kingsoria: Tarkett Holding GmbH − Tel. +44 10 43 233 79 24 • Turkey: Tarkett ASpen − Tel. +90 212 213 65 80 • United Kingsoria: Tarkett Holding GmbH − Tel. +44 (0) 1622 854 040 ■ EASTERN EUROPE: Baltic Countries: Tarkett Baltics: Tel. +370 37 262 220 • Czech Republic: Tarkett og: složka − Tel. +420 271 001 600 • Hungary: Tarkett Deloka SP Z. 0.0. magyarországáj flóktelepe − Tel. +36 1 437 8150 • Polami: Tarkett Polska Sp Z. 0.0. − Tel. +48 21 60 92 31 • Russian Federation: ZAO Tarkett RUS − Tel. +79 157 57 373 • Slovakia: Tarkett Polska, organizaciná dozka − Tel. +421 2 4802 31 × South East Europe: Tarkett SEC − Tel. +381 2 1 − Tel. +381 2 − Tel. +381 2

As standards are constantly evolving, the characteristics shown in the text and images of this document are not binding until confirmed by the relevant department at Tarkett. Design: Agence Gecko / Photos: Agence Evo



